



- Latest calls
- Progress report
- Subscription, Performance, Implementation



# 2010 Work Programme & call publications

- All five work programmes adopted end of July 2009
- 51 calls for proposals were published on 30 July
- These calls represent a total Community financial contribution of €4.1 bn.
- Included a substantial allocation of €268m, designed to help trigger economic recovery through public-private partnerships
  - "Green Car"

COMMISSION

- "Factory of the Future"
- "Energy efficient buildings"



- First comprehensive assessment of FP7 implementation
- Based on data and evidence
- Responding to the requirements in the FP decision (objectives, new instruments, simplification)
- Bridging towards FP7 Interim Evaluation
- Adopted by the Commission on 29 April
- Available at http://ec.europa.eu/research/reports



•Evidence from 2007 and 2008 indicates overall a good start for FP7:

- 110 calls, 36.000 proposals, 5.500 retained proposals
- Success rate (at final stage) 21.7%
- Over 90% of evaluators rate FP evaluation system similar or better to national system
- ("Adjusted") SME participation around 11%
- 25.8% female participants
- Redress procedure led to 11 re-evaluations (0.04%)
- But at 329 days, average "Time to grant" still too high
  - Note already some improvement compared to FP6...(c. 370days)





#### Coming soon ...

- Second Monitoring Report (2008)
  - October 2009
- FP7 Interim Evaluation
  - February to October 2010
- Third Monitoring Report (2009)
  - May 2010



SEVENTH FRAMEWOR

On the basis of data on:

> 109 concluded FP7 calls for proposals published in 2007 and 2008

to build upon the report of 2007 and present updated:

- Statistics on proposal subscription and selection outcome
- Success rates
- Statistics on grant agreements (new)
- FP7 Time to Grant (new)





16%

### **Population** - Proposals

109 concluded FP7 calls for proposals published in 2007-8 (on E-CORDA since 25 February 2009)

➤ 33.616 <u>eligible</u> proposals

►170.048 applicants

20% 34.438 successful applicants



5.477 retained

for funding

 $\geq$ EUR 56,7 billion





## Population – Signed Grants

(on E-CORDA since 25 February 2009)

➤ 3.551 signed FP7 grant agreements

≥21.497 grant holders

➢EUR 6,7 billion of requested EC contribution

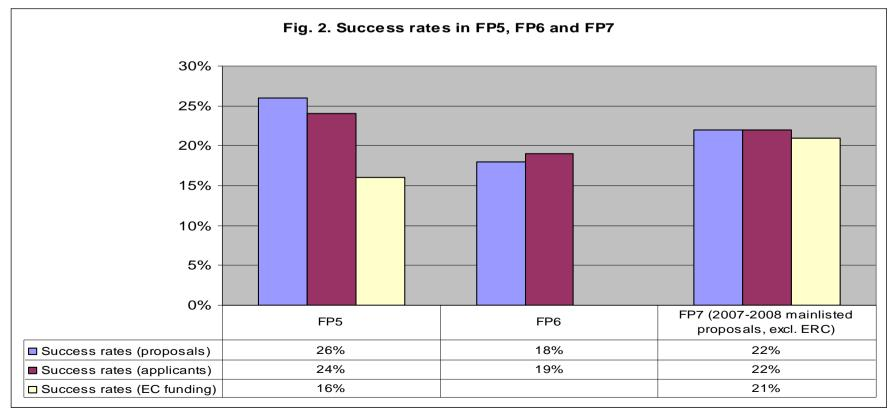


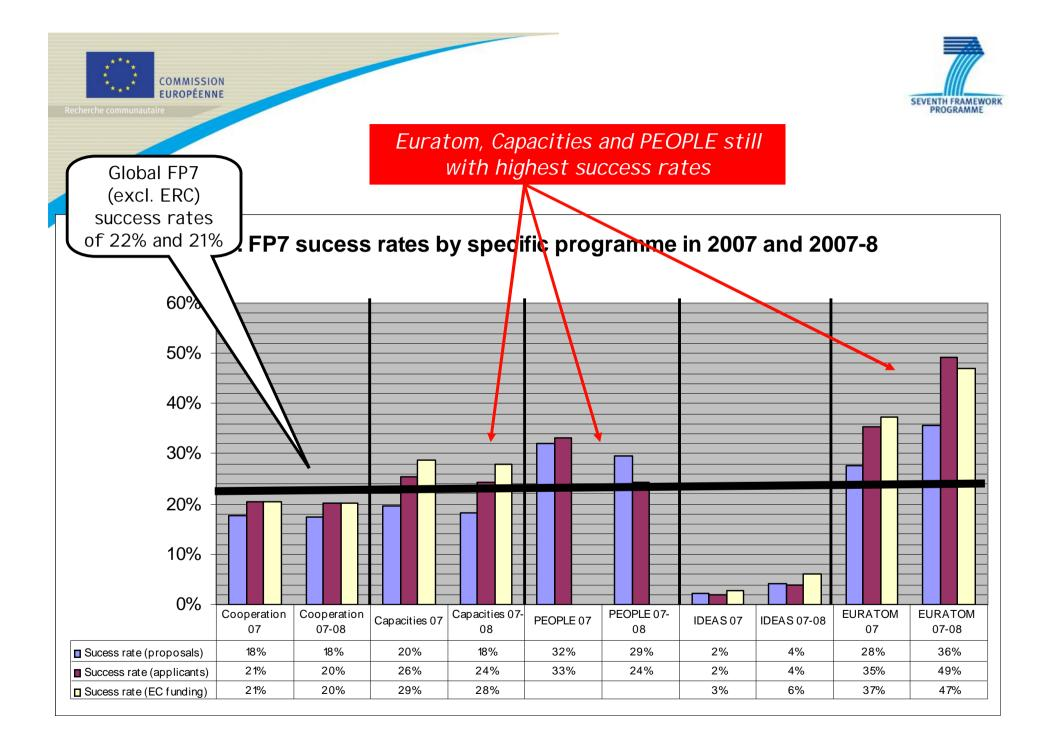


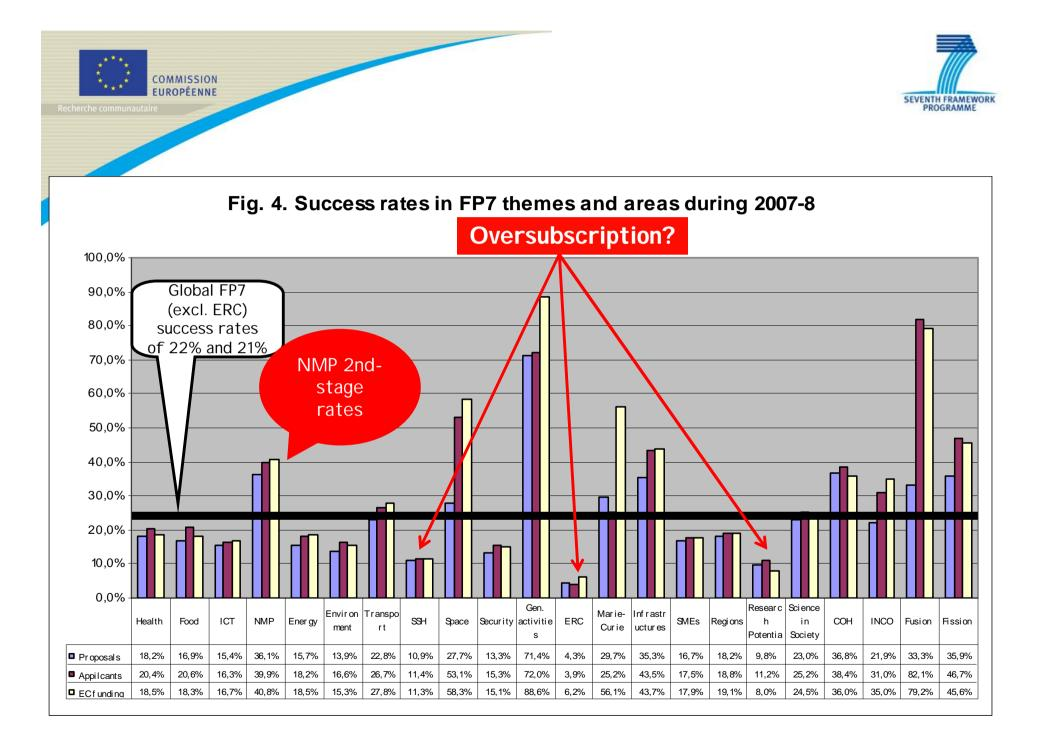
#### FP7 Success rates (excl. IDEAS)

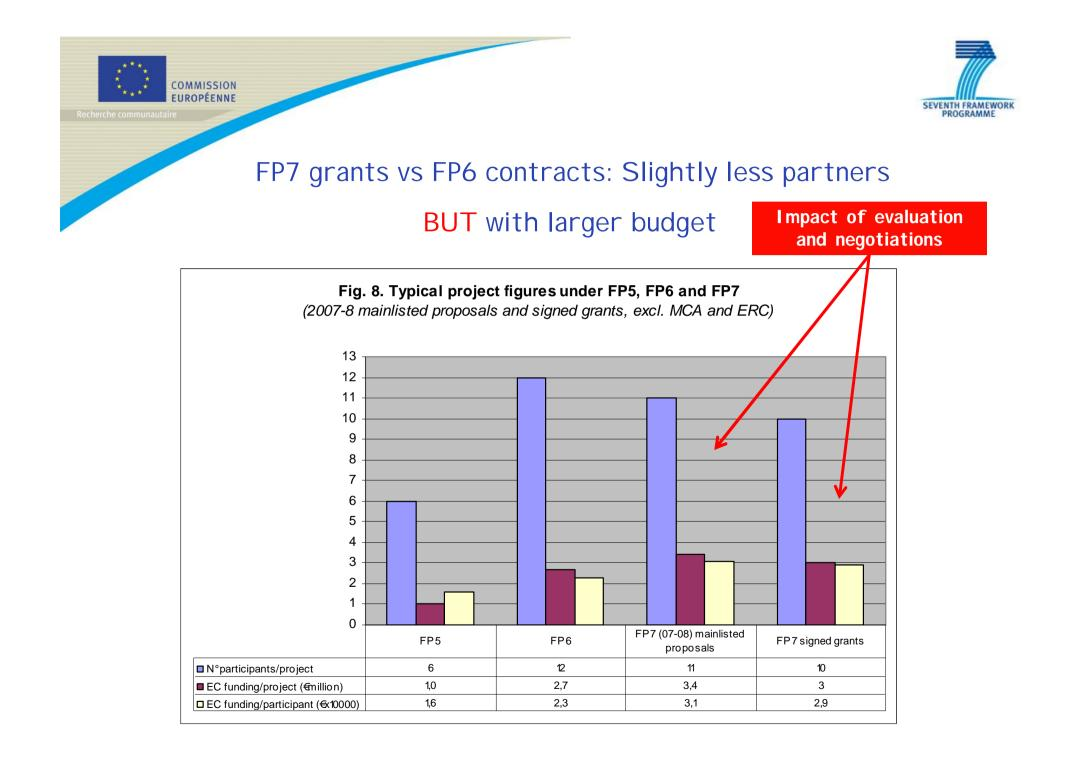
Same as 2007;

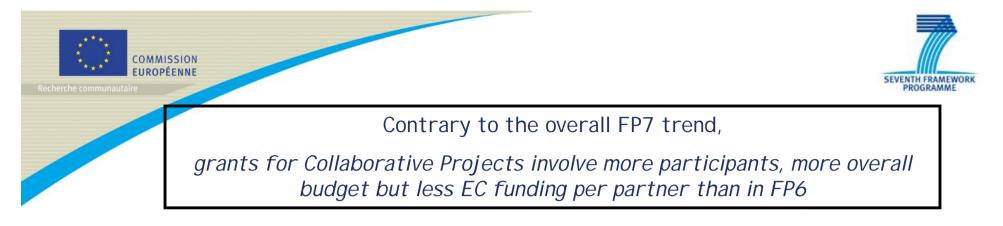
- > 22% successful proposals
- ➢ 22% successful applicants
- ➢ 21% EC funding requested by successful applicants









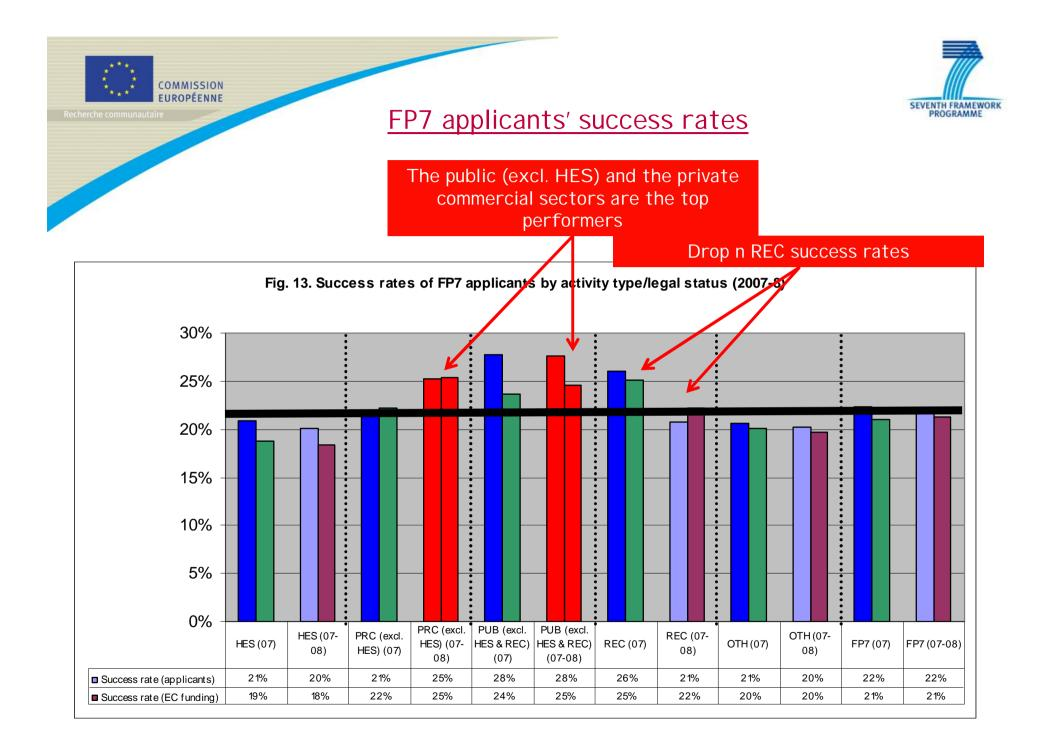


An FP7 signed grant for a Collaborative Project:

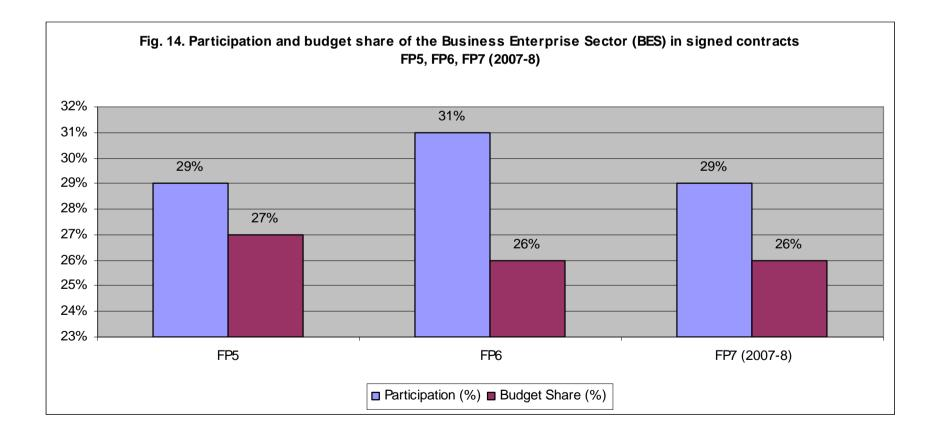
- > 12 partners
- EUR 4.0 million of EC contribution
- EUR 350,000 of EC contribution per partner

An FP6 contract (STP and IP):

- 9 partners
- EUR 3.7 million of EC contribution
- EUR 420,000 of EC contribution per partner





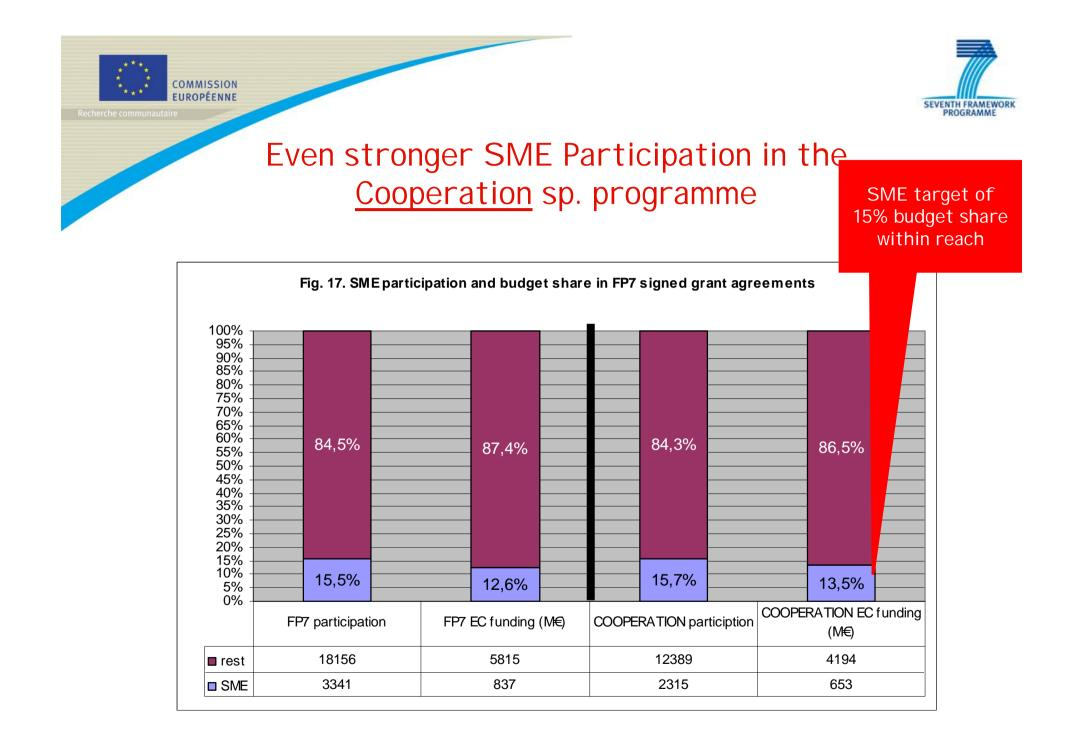


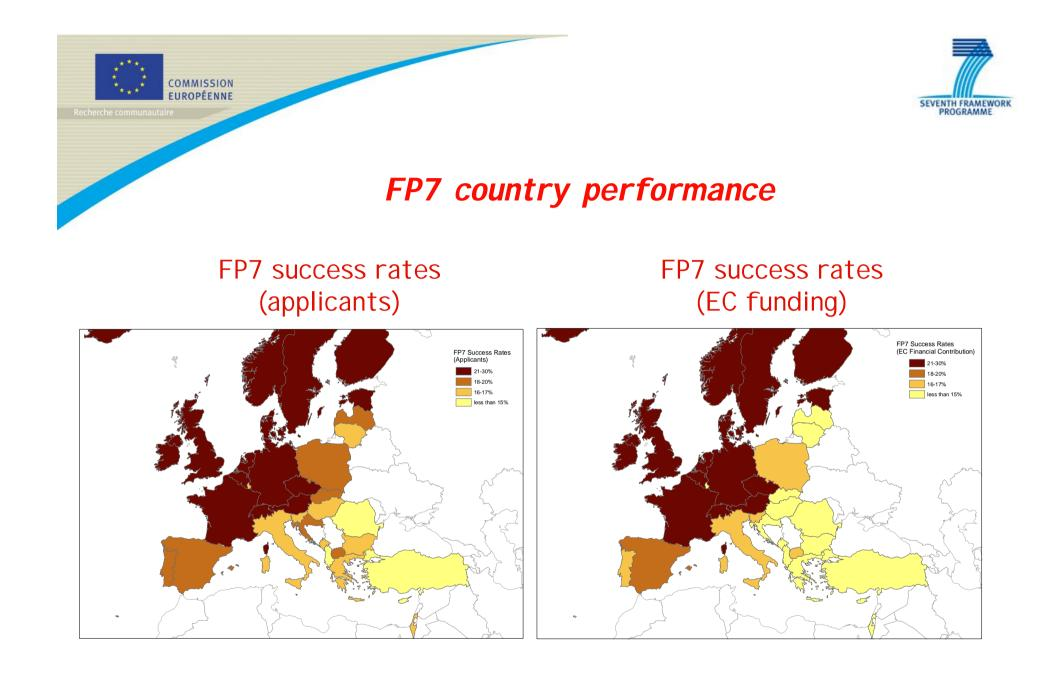


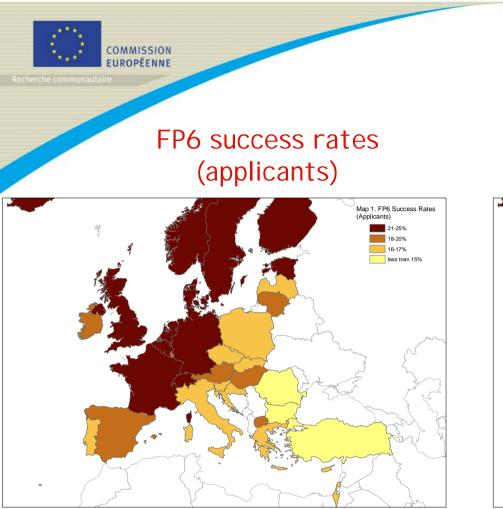


## Strong SME Participation in FP7 signed grants

- At last, data on SME grant holders (in signed grants) is validated and reliable,
- > They indicate a strong SME participation on FP7:
  - $\checkmark$  15,5 of participations
  - ✓ 12,6% budget share
- Under FP6 (estimated):
  - $\checkmark$  16% of total FP6 participation
  - ✓ 11% of total EC funding

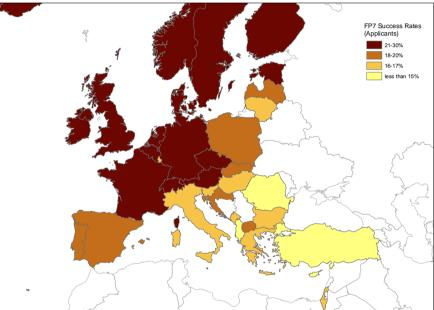


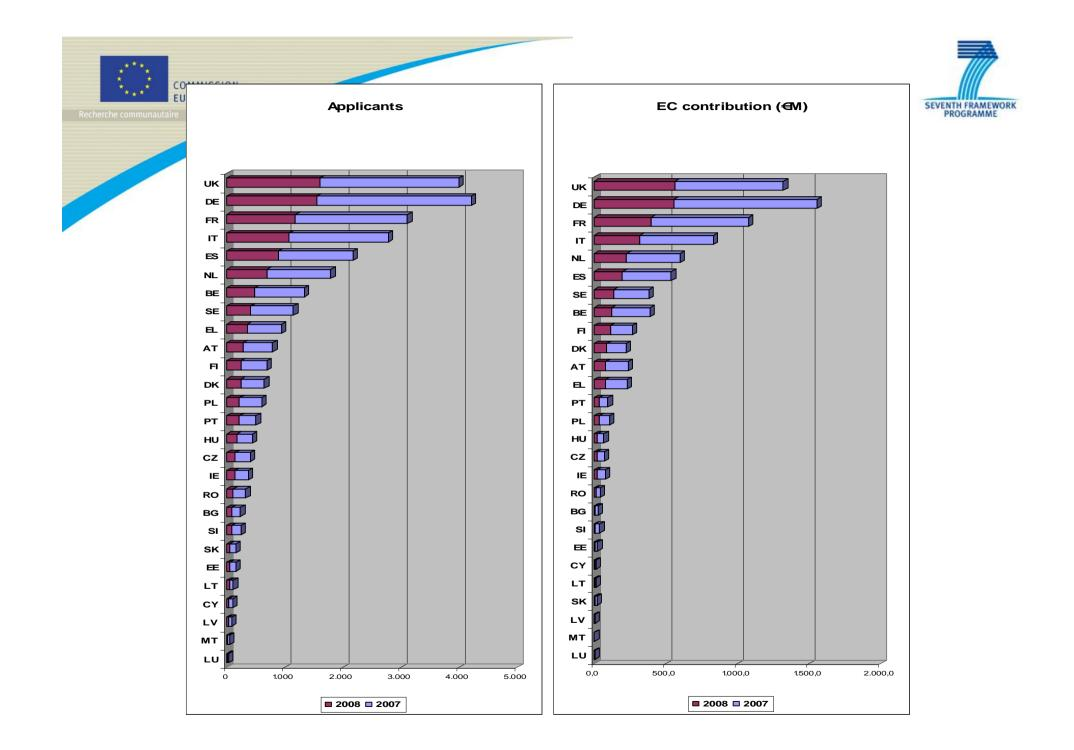






SEVENTH FRAMEWORK PROGRAMME









## FP7 Subscription, Performance, Implementation 2007-8

#### will be available on the Europa site at:

http://ec.europa.eu/research/index.cfm?pg=reports

Thank you for your attention